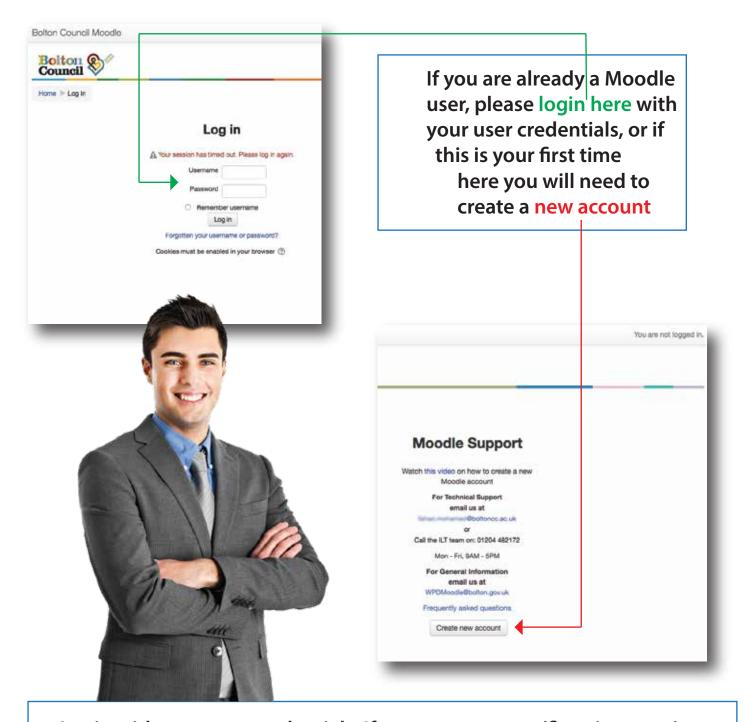
How to login into Bolton Council Moodle

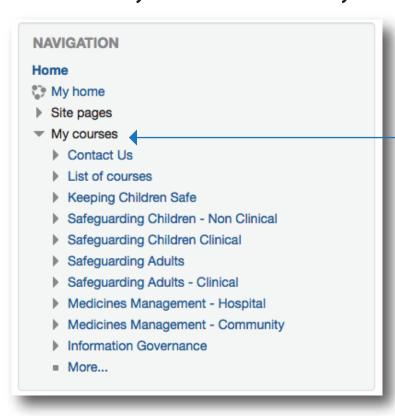
Website address:

https://www.boltoncc.ac.uk/boltoncouncil/login

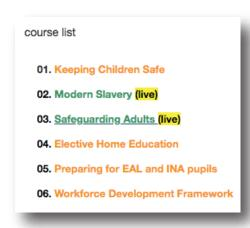


Login with your user credentials, If you are new user (first time user) you will need to create a Moodle account, to do so you will need to click on 'create new account' button

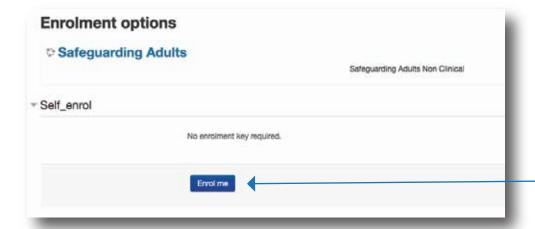
First check if you are enrolled on any course by clicking on My courses



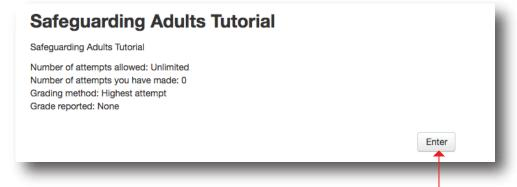




Click on your desired course



Then simply click on the Enrol me button



You will see the course straight away and you will also get an email to confirm your registration with your chosen course. Click on the Enter button.



Then simply click on the START button

Good Luck